PRO-LOK®

Automotive • Commercial • Facility • Residential • Retail Solutions







PRODUCT GUIDE









Our Family of Brands:

PRO-LOK®











PRO-LOK is built on decades of experience in the manufacturing, security, and retail industries. **PRO-LOK** merges innovative thinking, superior engineering, and distinct industry knowledge to develop high quality products that create valuable solutions that solve problems, save time, and make our customers money. **PRO-LOK** is known for its continued committment to excellence in cutomer service and product quality.

As a family owned and family operated manufacturing company based in Orange, CA, PRO-LOK has been manufacting USA MADE products since 1983. Based on the knowledge we have collected, and 17 patents awarded, we have been able to supply the right solutions for the right situation.

WORLD HEADQUARTERS

PRO-LOK®

655 North Hariton Street Orange, California 92868 United States of America

Phone: 866.679.1366 Fax: 714.633.0470

Email: HelpDesk@PRO-LOK.com

© 2019 All Rights Reserved. **PRO-LOK** is not responsible for typographical errors found in this literature.























PRO-LOK®

| TOOL DIVISION | 04 |
|--|--|
| Door Hardware Installation Installation Templates Installation Jigs Installation Accessories | 06 10 06 14 |
| Security Door Hardware Entry Armor | 15 15 |
| Blue Punch Key Machines Blue Punch Key Machines Blue Punch Accessories | 04 05 05 |
| Lock Servicing Key Decoders Key Hooks Key Tags Lock Picking Safe "Butter" Bits Automotive Servicing Shop Tools | 49 51 51 51 45 50 42 52 |
| Automotive Automotive Opening Kits Automotive Opening Tools Automotive Opening Lights Automotive Opening Accessories | 35 36 40 41 41 |

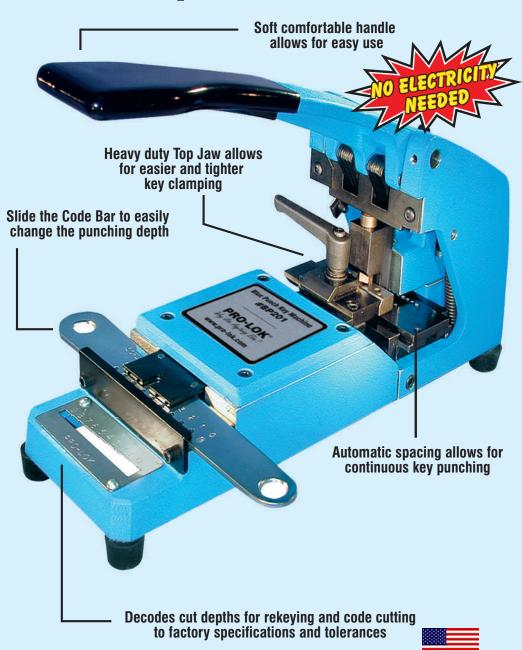
RETAIL DIVISION 15/55 Entry Armor 15

55

| Entry Armor | 15 |
|------------------------------|----|
| Latch Protectors | 23 |
| Wrap Plates | 17 |
| Strike Plates | 27 |
| Home and Commercial Security | 30 |
| | |

Kalifornia Key Chains

PRO-LOK®



Blue Punch™ Key Machines



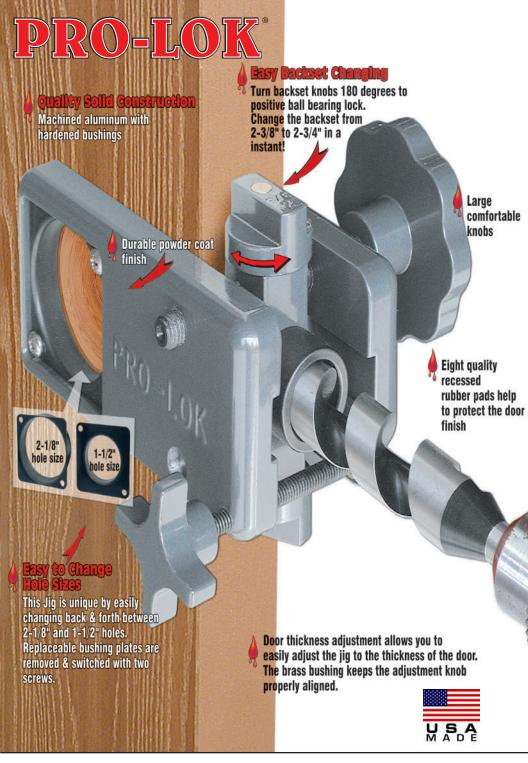
The Blue Punch[™]Key Machine is a dedicated punch machine designed to provide factory original keys. The Blue Punch[™]Key Machine creates keys at the speed of a duplicator and is fast, extremely accurate, and easy to use. The Blue Punch[™]Key Machine is set up at the factory to provide automatic spacing and depth. An ideal key machine for the system integrator, commercial locksmith, hotels, housing complexes, schools, and other institutions. Fast and easy to use, the Blue Punch[™] is a precision machine to the tightest tolerances. Portable, dependable, and hand operated - no electrical outlet needed.

| BL | UE PUNCH | Key Machine™ Keyway specifics |
|------------|-----------------------|---|
| ITEM# | DESCRIPTION | SPECIFIC KEYWAYS |
| BP201ARFC | ARROW FLEXCORE | • Arrow Flexcore 51, 52, 53, 54, 61, 81, 83, 84 *will cut A3 & A4 w/purchase of code bar |
| BP201C70 | CORBIN C70 | Most Popular Corbin System 70 Keyways 59 Series A1, A2, B1, B2, 60 Series 6 pin |
| BP201DE | DEXTER / MASTER | Master Door Locks, All Dexter Cylinder |
| BP201FW | FALCON / WEISER | • Falcon Standard (Non I/C) - *will Not Cut 8 Or 9 Depths, All Weiser Cylinders |
| BP201HA | HAGER | • Hager Key Sections H (I.E. H1, H2, H3, H12, H23, H123, etc) |
| BP201IC | I-CORE | A2 Standard Interchangeable Core (I/C) - * will cut A3 & A4 w/purchase of code bar Best, Falcon & Arrow Small Format I/C Key Sections A-R, TA-TE, W Arrow 1A-4D Exclusions: Arrow Flexcore, Kaba Peaks, Insta-Key |
| BP201IC-A3 | I-CORE A3 SYSTEM | • Interchangeable Core (I/C) A3 System * will cut A2 & A4 w/purchase of code bar |
| BP201IC-A4 | I-CORE A4 SYSTEM | • Interchangeable Core (I/C) A4 System * will cut A2 & A3 w/purchase of code bar |
| BP201KW | KWIKSET | • Kwikset Standard - *Titan - *Will Not Cut Square 1st Cut, Yale residential |
| BP201MB | MARSHALL BEST | Marshall Best Keyways. Call PRO-LOK for keyway verification. |
| BP201ME07 | MEDECO KM - 7° | • Medeco 7 ° Keyways |
| BP201ME14 | MEDECO KM - 14° | • Medeco 14° Keyways |
| BP201MEX4 | MEDECO KM - X4 | Medeco X4 Keyways. Must be ordered through MEDECO. Contact Medeco directly. |
| BP201SC | SCHLAGE - CLASSIC | Schlage Classic (Including I/C) Obverse Key Sections Only C, CE, E, F, F, G, G, H, J, K, L (Aftermarket L Blanks Only) Primus - Same Key Sections As Obverse Except A "P" Has Been Added To Keyway # (ie: CP, CEP, EP,Etc.) Schlage Everest - C Key Sections (I.E. C123, C124, C126, C135, C145 etc.) (Including I/C) Everest Primus - Uses Same Names Everest 29 S Key Sections (S + 3 Digits) Exclusions: Numbered Key Sections, Quad Key Sections, Reverse Key Sections, Everest-B (B+3 Digits), Everest-D (D+3 Digits) |
| BP201SCEB | SCHLAGE -SMALL FORMAT | Schlage Everest - B Key Sections Only - B123, B125, B234, B235, All Other Keys With A B + 3 Digits Everest 29 R Key Sections (R + 3 Digits) * will cut A3 & A4 w/purchase of code bars |
| BP201SCED | SCHLAGE - EVEREST D | Schlage Everest - D Key Sections Only - D120, D123, D124, D134, D135, D145, D234, D235, D245, D345, All Other Keys With a D + 3 Digits Everest 29T Key Sections (T + 3 Digits) |
| BP201SCRV | SCHLAGE - REVERSE | • Schlage Reverse Sections - D,DQ,Q,QS,S,T,U,V,W &Y |
| BP201WK | WESLOCK | • All Weslock Cylinders |
| BP201YA | YALE | • Yale KeyMark Key Sections Only - 2A, 2C, 2D, 2E, 2F |

BLUE PUNCH KEY MACHINE PARTS AND ACCESSORIES



Take your Blue Punch™ almost anywhere with this specialty constructed Blue Punch™ case. The case is designed from rugged hard plastic and includes a sturdy handle to make transportation easier. The inside has a customized area to support your Blue Punch™ machine and a special area for your code bar.



Standard Installation Jig



INJIG-KJ

Killer Jig Installation Kit



The Killer Jig is made from aircraft-grade machined aluminum that gives a tremendous about of strength with a light weight and includes hardened bushing and a durable powder coated finish. The large comfortable knobs and door thickness adjustment allows for easy door thickness adjustment. The eight recessed rubber pads are machined into the tool and help protect the finish of the door. Save time with the easy to change backset knob and bore size adaptors. The commercial-grade cutters and markers ensures a professional installation. Includes all items below.



INJIG-100

Heavy Duty Strike Plate Marker

Size: 2-3/4" x 1-1/8" Diameter: 7/8"

Distance b/t screw markers: 2-1/8"

Tool for marking the wood frame for mortising many standard deadbolt strike plates.



INJIG-101

Heavy Duty Latch Marker

Size: 2-1/4" x 1" Diameter: 7/8"

Distance b/t screw markers: 1-5/8"

Tool for marking the wood door for mortising many standard deadbolt and latch face plates.



INJIG-102

Heavy Duty Deadbolt Marker

Size: 2-1/4" x 1-1/8" Diameter: 1"

Distance b/t screw markers: 1-5/8"

Tool for marking the wood door for mortising many commercial deadbolt and latch face plates.



INJIG-103

Heavy Duty Latch Marker

Size: 2-1/4" x 1" Diameter: 1"

Distance b/t screw markers: 1-5/8"

Tool for marking the wood door for mortising many commercial deadbolt and latch face plates.



INJIG-104

Heavy Duty Lip Strike Marker

Size: 2-1/4" x 1-5/8/" Diameter: 1"

Tool for marking the wood frame for mortising many standard dead-latch strike plates.



INJIG-108KJ Killer Jig (Jig Only)

Killer Jig (Jig Olliy)

Quality solid construction, easy backset changing, easy to change hole sizes, rubber pads to protect the door, large comfortable knobs, easy door thickness adjustment, durable powder coat finish.



INJIG-114

Heavy Duty Carrying Case

Custom molded case with heavy-duty polyurafoam interior to protect and store INJIG-KJ tools



INJIG-116

Strike Locator

After the 1" edge bore is drilled, insert the Strike Locator into the hole, close the door, press the Strike Locator toward the frame and the sharp center marks the frame where to drill for property latch or deadbolt alignment.



INJIG-118

1-1/2" Multi-Spur Bit

Commercial-grade spur bit designed to last long and cut more holes. For use on hardware requiring a 1-1/2" cross bore. Designed for use on wood doors.



INJIG-120

2-1/8" Multi-Spur Bit

Commercial-grade spur bit designed to last long and cut more holes. For use on hardware requiring a 2-1/8" cross bore. Designed for use on wood doors.



INJIG-122

Heavy-Duty Auger Bit

Commercial-grade bit used to drill the edge bore for most deadbolts and latches on wood doors. Also designed to drill the hole in wood frames for the deadbolt or latch.



INJIG-124

1-1/2" Bushing Plate

Replacement Bushing Plate, qty 1.

INJIG-126

2-1/8" Bushing Plate

Replacement Bushing Plate, qty 1.





Mortise Installation Jig





INJIGC-MORT

Mortise Jig Installation Kit

Includes the Carrying Case, Aluminum Housing with hardware, 3 cutters (CWB22, CWB25, CWB32), Self Centering Action, Stops, Long Boring Shaft, and Instructions. For doors up to 2-1/8" thickness





DOOR CORING

INJIGC-MORT-LDA

Door Coring Adaptor

Adaptor for the INJIGC-MORT for door coring and installation of electric lock cables through wooden doors from lock to hinge.

Will need a coring cutter (Item # INJIGC-MORT-DB3X516

or INJIGC-MORT-DB4X516

HINGE AND STRIKE PREP

INJIGC-MORT-OMA

Offset Mortise Adaptor

Adaptor for the INJIGC-MORT for hinge and strike prep. Allows cutting oft he hinge recesses and mortise for the strike plate on door frames less than 3-3/4"

Will need a plunger cutter (Item # INJIGC-MORT-PD18, INJIGC-MORT-PD23, or INJIGC-MORT-PD25



INJIGC-MORT-SS Short Boring Shaft (locks up to 3-1/2") INJIGC-MORT-LS Long Boring Shaft (locks up to 6") INJIGC-MORT-CXL Long Boring Shaft (locks up to 10-5/8")

THE 5 MINUTE MORTISE Cuts a lock mortise in under 5 minutes!

Both the full lock body and face-plate can be cut out with ease. The mortise hole is automatically centered on the door and accurate results are obtained every time. No other combination of tools can produce such fast and accurate mortise installations.

CUTS A MORTISE INTO WOODEN AND ALUMINUM DOORS

The jig and its precision cutters will cut a mortise in hard wood, soft wood, composite doors and with the use of special cutters, aluminum doors as well, all in under five minutes!







Wood Door Carbide Tipped

Aluminum Door

Plunger / Coring


| CUTTER ITEM # | SIZE | TYPE |
|---------------------|-------------|-----------------|
| INJIGC-MORT-CAB19 | 3/4" | ALUMINUM CUTTER |
| INJIGC-MORT-CAB25 | 1″ | ALUMINUM CUTTER |
| INJIGC-MORT-CAB32 | 1-1/4" | ALUMINUM CUTTER |
| INJIGC-MORT-CWB16 | 5/8" | WOOD CUTTER |
| INJIGC-MORT-CWB18 | 11/16" | WOOD CUTTER |
| INJIGC-MORT-CWB19 | 3/4" | WOOD CUTTER |
| INJIGC-MORT-CWB20 | 25/32 | WOOD CUTTER |
| INJIGC-MORT-CWB21 | 13/16" | WOOD CUTTER |
| INJIGC-MORT-CWB22 | 7/8″ | WOOD CUTTER |
| INJIGC-MORT-CWB24 | 15/16" | WOOD CUTTER |
| INJIGC-MORT-CWB25 | 1″ | WOOD CUTTER |
| INJIGC-MORT-CWB27 | 1-1/16" | WOOD CUTTER |
| INJIGC-MORT-CWB29 | 1-1/8" | WOOD CUTTER |
| INJIGC-MORT-CWB32 | 1-1/4" | WOOD CUTTER |
| INJIGC-MORT-DB3X516 | 36" X 5/16" | CORING CUTTER |
| INJIGC-MORT-DB4X516 | 48" X 5/16" | CORING CUTTER |
| INJIGC-MORT-PD18 | 11/16" | PLUNGER CUTTER |
| INJIGC-MORT-PD23 | 29/32" | PLUNGER CUTTER |
| INJIGC-MORT-PD25 | 1″ | PLUNGER CUTTER |

DOORS GREATER THAN 2-1/8" THICKNESS INJIGC-MORT-CHKS

Adaptor for the INJIGC-MORT for mortise prep for doors greater than 2-1/8" thickness, up to 3-1/8".



PRO-LOK



Installation Templates

PRO-LOK® INSTALLATION SOLUTIONS

The heart of the installation system is the "INCL-PRO: Professional Series Universal Clamp". All templates are designed to work with the INCL-PRO Professional Series Universal Clamp. Additional templates can be purchased at any time, as needed, to be used with the same clamp. This system makes for fewer tools at a more economical price. These items are milled from solid aluminum with a black anodized finish.


The INCL-PRO is specifically engineered to prep both the inside and outside of the door.

Benefits and Features

- Modular design for fewer tools at a more economical price.
- Features true sized holes to eliminate hole size guessing and ensure accuracy.
- Designed to prep both the inside and outside of the door.
- Features hardened, heat treated steel bushings (where applicable).
- Maintains full contact with the door to reduce installation errors.
- Self-centering
- · Ideal for retrofitting



INCL-PRO: Professional Universal Clamp



Hardware Specific Installation Templates





ek Template Reference

The table below is to be used as a quick reference and is organized by lock manufacture, hardware type, and finally by part number. Please visit **PRO-LOK** com for additional products as we are continuously adding to our line.



| MAKE | HARDWARE | TEMPLATE # | FLAT PLATE # |
|----------------|---|----------------|------------------------|
| Alarm Lock | Trilogy | IN15-PRO | EWP-IN10-FP-S |
| Alarm Lock | Cylindrical Locks | IN15-PRO | EWP-IN10-FP-S |
| Arrow | MLX Series Grade 2 | IN20-PRO | EWP-IN20-FP-S-9 or -14 |
| Arrow | Revolution | IN490-PRO | EWP-IN490-FP-S |
| Arrow | Sierra H-Series | IN75-PRO | EWP-IN20-FP-S-9 or -14 |
| Arrow | QL Series Grade 1 | IN20-PRO | EWP-IN20-FP-S-9 or -14 |
| Authority | 8160 Series | IN20-PRO | EWP-IN20-FP-S-9 or -14 |
| Baldwin | Mortise Locks | IN65-PRO | N/A |
| Best | 7K Series | IN20-PRO | EWP-IN20-FP-S-9 or -14 |
| Best | 9K Series | IN79-PRO | N/A |
| Cal-Royal | Pioneer Series | IN20-PRO | EWP-IN20-FP-S-9 or -14 |
| Corbin/Russwin | 800 Series | IN70-PRO | EWP-IN20-FP-S-9 or -14 |
| Corbin/Russwin | CL3400 Series | IN70-PRO | EWP-IN20-FP-S-9 or -14 |
| Corbin/Russwin | Access 600 CL 33600 TCRNE1 x M802 Integrated Wiegand | IN320-PRO | EWP-IN320-FP-S |
| Corbin/Russwin | Access 600 ML 20600 TCRNE1 x M802 Integrated Wiegand/iCLASS | IN321-PRO | EWP-IN321-FP-S |
| Corbin/Russwin | Access 700 CL 33700 TCPAC1 / Offline | IN330-PRO | EWP-IN330-FP-S |
| Corbin/Russwin | Access 700 CL 33700 TCPIP Online PoE | IN331-PRO | EWP-IN331-FP-S |
| Corbin/Russwin | Access 700 ML 20700 Offline | IN334-PRO | EWP-IN334-FP-S |
| Corbin/Russwin | Access 700 ML 20700 Online PoE | IN336-PRO | EWP-IN336-FP-S |
| Corbin/Russwin | Access 800 CL 33800 TCPIP1 Online PoE | IN340-PRO | EWP-IN340-FP-S |
| Corbin/Russwin | Access 800 ML 20800 TCAC2 Offline, TCIP1 Online PoE | IN342-PRO | EWP-IN342-FP-S |
| Falcon | B Series | IN20-PRO | EWP-IN20-FP-S-9 or -14 |
| Falcon | D Series | IN20-PRO | EWP-IN20-FP-S-9 or -14 |
| Falcon | K Series | IN20-PRO | EWP-IN20-FP-S-9 or -14 |
| Falcon | H Series | IN20-PRO | EWP-IN20-FP-S-9 or -14 |
| Falcon | T Series | IN20-PRO | EWP-IN20-FP-S-9 or -14 |
| ILCO | 4000 Series | IN20-PRO | EWP-IN20-FP-S-9 or -14 |
| ILCO | Solitaire 850/950 | IN13-PRO | N/A |
| ITEK | Grade 1 Levers | IN78-PRO | EWP-IN20-FP-S-9 or -14 |
| Kaba | Simplex 1000/5000 | IN10-PRO | EWP-IN10-FP-S |
| Kaba | E-Plex 5086, 5286, 5686, 5786, 5886 | IN600-MORT-PRO | EWP-IN600-MORT-FP-S |
| Kaba | E-Plex 2000 (Cylindrical) | IN640-PRO | EWP-IN640-FP-S |
| Kaba | E-Plex 2000 (Mortise) | IN640-MORT-PRO | EWP-IN640-MORT-FP-S |
| Kaba | E-Plex 5000, 5200, 5600, 5700, 5800 (Cylindrical) | IN650-PRO | EWP-IN650-FP-S |
| Kaba | E-Plex 5000, 5200, 5600, 5700, 5800 (Mortise) | IN650-MORT-PRO | EWP-IN650-MORT-FP-S |
| Lockwood | 8000 Series | IN20-PRO | EWP-IN20-FP-S-9 or -14 |
| LSDA | LX1000 Series | IN78-PRO | EWP-IN20-FP-S-9 or -14 |
| Marks | 195 - Series | IN78-PRO | EWP-IN20-FP-S-9 or -14 |
| Marks | 295 - Series | IN78-PRO | EWP-IN20-FP-S-9 or -14 |
| Medeco | Embassy 17 Series | IN20-PRO | EWP-IN20-FP-S-9 or -14 |





Add Hardware Specific Flat Cover Plates To Assist In Most Retrofit Situations, Where Legacy Holes Need To Be Covered



| | | | MADE |
|------------|---------------------------------|-------------------|------------------------|
| MAKE | HARDWARE | TEMPLATE # | FLAT PLATE # |
| Medeco | Embassy 19 Series | IN78-PRO | EWP-IN20-FP-S-9 or -14 |
| PDQ | SP - Series | IN20-PRO | EWP-IN20-FP-S-9 or -14 |
| PLS | CL- Series | IN20-PRO | EWP-IN20-FP-S-9 or -14 |
| PLS | L -Series | IN20-PRO | EWP-IN20-FP-S-9 or -14 |
| Precision | 11 - Series | IN311-PRO | N/A |
| S. Parker | 8161 - Series | IN20-PRO | EWP-IN20-FP-S-9 or -14 |
| Sargent | 10 - Line | IN75-PRO | EWP-IN20-FP-S-9 or -14 |
| Sargent | 6500 Line | IN78-PRO | EWP-IN20-FP-S-9 or -14 |
| Sargent | 7800 / 8800 Mortise | IN440-PRO | EWP-IN440-FP-S |
| Sargent | 8800 Series Rim Exit | IN420-PRO | EWP-IN420-FP-S |
| Sargent | Passport 10 Line | IN430-PRO | EWP-IN430-FP-S |
| Sargent | Passport 10 Line | IN431-PRO | EWP-IN431-FP-S |
| Sargent | Passport 8200 PG offline | IN434-PRO | EWP-IN434-FP-S |
| Sargent | Passport 8200 / Harmony 10 Line | IN436-PRO | EWP-IN436-FP-S |
| Sargent | Harmony 10 Line | IN460-PRO | EWP-IN460-FP-S |
| Sargent | Harmony 8200 | IN480-PRO | EWP-IN480-FP-S |
| Sargent | IN Series (Cylindrical) | IN482-PRO | N/A |
| Sargent | IN Series (Mortise) | IN482-MORT-PRO | N/A |
| Sargent | Profile 10 Line / Profile 8200 | IN484-PRO | EWP-IN484-FP-S |
| Sargent | Profile 8200 | IN486-PRO | EWP-IN486-FP-S |
| Schlage | AD - Series (Cylindrical) | IN500-PRO | EWP-IN500-FP-S |
| Schlage | AD- Series (Mortise) | IN500-MORT-PRO | EWP-IN500-MORT-FP-S |
| Schlage | AL - Series | IN20-PRO | EWP-IN20-FP-S-9 or -14 |
| Schlage | CO - Series (Cylindrical) | IN510-PRO | EWP-IN510-FP-S |
| Schlage | CO-Series (Mortise) | IN510-MORT-PRO | EWP-IN510-MORT-FP-S |
| Schlage | D - Series | IN20-PRO | EWP-IN20-FP-S-9 or -14 |
| Schlage | L - Series / LE- Series | IN50-PR0 / IN51 | EWP-IN50-FP-S |
| Schlage | Locknetics | IN52-PRO | N/A |
| Schlage | ND / NDE- Series | IN20-PRO | EWP-IN20-FP-S-9 or -14 |
| Taco | Grade 1 Levers | IN78-PRO | EWP-IN20-FP-S-9 or -14 |
| USCAN | Grade 1 Cylindrical Levers | IN20-PRO | EWP-IN20-FP-S-9 or -14 |
| USCAN | Grade 2 Cylindrical Levers | IN78-PRO | EWP-IN20-FP-S-9 or -14 |
| U.S. Lock | 2000 Series Levers | IN78-PRO | EWP-IN20-FP-S-9 or -14 |
| Von Duprin | 99 Series (old style) | IN30-PRO | N/A |
| Von Duprin | 99 Series (new style) | IN30-PRO | N/A |
| Von Duprin | 9927 | IN30-PR0/IN40-PR0 | N/A |
| Yale | 5400L | IN20-PRO | EWP-IN20-FP-S-9 or -14 |
| Yale | 7086 / 7088 | IN445-PRO | EWP-IN445-FP-S |
| Yale | AU/PB | IN78-PRO | EWP-IN20-FP-S-9 or -14 |
| Yale | InTouch | IN490-PRO | EWP-IN490-FP-S |

INCL-PRO: PROFESSIONAL SERIES UNIVERSAL CLAMP

The INCL-PRO: Professional Series Universal Clamp is the cornerstone of the modular PRO-LOK® IN-Series Installation Template system. It is designed to hold both (2) the front and back specialty INseries templates at one time, for one easy set-up and lightening fast door prep!

The INCL-PRO holds templates in full contact with the door to reduce the chances of installation errors, damage to the door finish or misalignment.

Easy to use on 1-3/4" wood or metal doors with a 2-3/4" backset or adjustable for other size doors with adapter accessories

Made from lightweight aluminum and featuring three sure-grip knobs



INEXT3-PRO: 3-3/4" BACKSET ADAPTOR



This Adapter Set is designed to adjust the Professional Universal Clap (INCL-PRO) for proper alignment of an IN-PRO Series template on a door with a 3-3/4" backset.

Made from heavy-duty aluminum.



INEXT5-PRO: 5" BACKSET ADAPTOR



This Adapter Set is designed to adjust the Professional Universal Clap (INCL-PRO) for proper alignment of an IN-PRO Series template on a door with a 5" backset.

Made from heavy-duty aluminum.



INCLA-PRO: BACKSET/DOOR THICKNESS ADAPTOR



This Adapter Set is designed to adjust the Professional Universal Clap (INCL-PRO) for proper alignment of an IN-PRO Series on a 1-3/4" door with a 2-3/4" backset to 2-3/8".

Made from heavy-duty aluminum.



IN51: MORTISE ALIGNMENT CENTERING TOOL



The Mortise Alignment Tool is used with the Professional Universal Clap (INCL-PRO) for mortise templates to center the template on a door with a mortise pocket already cut out. Made from heavy-duty aluminum with an anodized finish.



INCL-PRO: Professional Universal Clamp





Hardware Specific Installation Templates

VIEW ALL INSTALLATION



ONLINE AT PRO-LOK.com

Home and Commercial Security Hardware





Secure Today,
Protect Tomorrow.

MARKETING AIDS







Secure Today, Protect Tomorrow.

Threaded inserts for latch/bolt screws \

- Provides additional protection
- Deters forced entry
- Attractive retail packaging
- Packaging is resealable
- Backside of packaging is see through for easy bore and finish recognition without opening the package



Wrap Plates







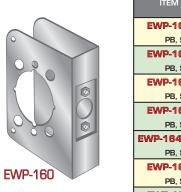
1-1/2" BORE



| ITEM # | BACKSET | DOOR THICKNESS | OVERALL SIZE |
|------------------|---------|-------------------|-----------------|
| EWP-100 PB, S | 0 0 /0" | 1-3/8" | 4" x 4-1/2" |
| EWP-101 PB, S | 2-3/8" | 1-3/4" | 4" x 4-1/2" |
| EWP-110 PB, S | 2-3/4" | 1-3/8" | 4-1/4" x 4-1/2" |
| EWP-111 PB, S | | 1-3/4" | 4-1/4" x 4-1/2" |

ADA Levers - 2-1/8" BORE





| ITEM # | BACKSET | DOOR THICKNESS | OVERALL SIZE |
|-----------------------|---------|-------------------|-----------------|
| EWP-160 PB, S | | | 4-3/4" x 4-1/2" |
| EWP-161 PB, S | | | 4-3/4" x 9" |
| EWP-163 PB, S | 2-3/4" | 1-3 /4" | 4-3/4" x 12" |
| EWP-164 PB, S | L 0/ 4 | 1 0/ 4 | 5" x 14" |
| EWP-164-CTR_ PB, S | | | 5" x 14" |
| EWP-165 PB, S | | | 6-1/2" x 9" |
| EWP-166 S | | | 5-3/4" x 20" |



EWP-161 EWP-163

EWP-164 * EWP-164-CTR

bore is in the center







PB = POLISHED BRASS

S = STAINLESS STEEL

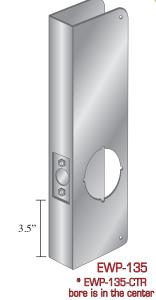
DU = DURONODIC is available upon request

*Stock Finishes Are Listed Under Each Part Number ** Most wrap plates are provided in a clamehell packaging, with full color graphics for retail display.

3.5"

2-1/8" BORE

| E-1/6 BORE | | | |
|-----------------------|----------|-------------------|-----------------|
| ITEM # | BACKSET | DOOR THICKNESS | OVERALL SIZE |
| EWP-120 PB, S | | | 4" x 4-1/2" |
| EWP-121 AB, PB, S | | 1-3/8" | 4" x 9" |
| EWP-122 AB, PB, S | 2-3/8" | | 4" x 4-1/2" |
| EWP-123 AB, PB, S | | 1-3/4" | 4" x 9" |
| EWP-124 PB, S | | | 5" x 20" |
| EWP-130 PB, S | | 1-3/8" | 4-1/4" x 4-1/2" |
| EWP-131 PB, S | | 1-3/0 | 4-1/4" x 9" |
| EWP-132 PB, S | 0 0 (411 | | 4-1/4" x 4-1/2" |
| EWP-133 AB, PB, S | 2-3/4" | | 4-1/4" x 9" |
| EWP-134 PB, S | | 4 6 (41) | 5" x 12" |
| EWP-135 PB, S | | 1-3/4" | 5" x 14" |
| EWP-135-CTR_ PB, S | | | 5" x 14" |
| EWP-136 PB, S | | | 5" x 20" |
| EWP-137 PB, S | | | 6-1/2" x 9" |
| EWP-151Finish | 5" | 1-3/4" | 6-1/2" x 9" |







EWP-121, EWP-123, EWP-137, EWP-133, EWP-134

EWP-120, EWP-122, EWP-130, EWP-132





1-1/2" TOP BORE, 2-1/8" BOTTOM BORE



| ITEM # | BETWEEN HOLES | BACKSET | DOOR THICKNESS | OVERALL SIZE |
|------------------|------------------|---------|-------------------|--------------|
| EWP-200 PB, S | | 0.0./0" | 1-3/8" | 4" x 9" |
| EWP-201 PB, S | 4" | 2-3/8" | | 4" x 9" |
| EWP-210 PB, S | | 0.0./4" | 1-3/4" | 4-1/4" x 9" |
| EWP-211 PB, S | 6" | 2-3/4" | | 4-1/4" x 12" |

2-1/8" TOP BORE, 2-1/8" BOTTOM BORE



| | | | | | MADE |
|---|------------------|------------------|---------|-------------------|--------------|
| | ITEM # | BETWEEN HOLES | BACKSET | DOOR THICKNESS | OVERALL SIZE |
| 0 | EWP-220 PB, S | 3-5/8" | | 1-3/8" | 4" x 9" |
| | EWP-221 PB, S | 3-5/8" | 2-3/8" | | 4" x 9" |
| | EWP-222 PB, S | 4" | 2-3/0 | | 4" x 9" |
| | EWP-223 PB, S | 5-1/2" | | | 4" x 12" |
| | EWP-225 PB, S | 3-5/8" | | 1-3/4" | 4-1/4" x 9" |
| | EWP-226 PB, S | 4" | 2-3/4" | | 4-1/4" x 9" |
| | EWP-227 PB, S | 5-1/2" | | | 4-1/4" x 12" |
| | EWP-228 | 6" | | | 4-1/4" x 12" |



EDGE GUARDS * Not Retail Packaged



| | | 68// 1/2/2/11-4/2 |
|------------------|-------------------|-------------------|
| ITEM # | DOOR THICKNESS | OVERALL SIZE |
| EWP-230 PB, S | 1-3/8" | 4-1/2" x 1" |
| EWP-231 PB, S | 1-3/4" | 4-1/2" x 1" |
| EWP-232 S | 1-3/4" | 12" x 1" |











| ITEM # | HOLE SIZE | BACKSET | DOOR THICKNESS | OVERALL SIZE | DESCRIPTION |
|------------------|-----------|---------|-------------------|--------------|--|
| EWP-250 S | 1-1/2" | 2-3/4" | 1-3/4" | 5" x 12" | 1-1/4" x 8" face plate, 1-7/8" x 6" side prep |
| EWP-251 | 1-1/2" | 2-3/4" | 1-3/4" | 5" x 12" | 1-1/4" x 8" face plate, 1-5/8" x 7-5/16" side prep |
| EWP-252 PB, S | N/A | N/A | 1-3/4" | 5" x 12" | 86 cut out, 1-1/4" x 8" face plate, blank sides |

BLANKS



| | | | | MADE |
|------------------|-----------|---------|-------------------|-----------------|
| ITEM # | HOLE SIZE | BACKSET | DOOR THICKNESS | OVERALL SIZE |
| EWP-290 PB, S | N/A | N/A | 4 0 /0" | 4-1/4" x 4-1/2" |
| EWP-292 PB, S | N/A | N/A | 1-3/8" | 4-1/4" x 9" |
| EWP-291 PB, S | N/A | N/A | | 4-1/4" x 4-1/2" |
| EWP-293 PB, S | N/A | N/A | 1-3/4" | 4-1/4" x 9" |
| EWP-294 PB, S | N/A | N/A | | 5" x 12" |
| EWP-295 PB, S | N/A | N/A | | 5" x 20" |



SPECIALTY PLATES

1-3/4" Door Thickness, 2-3/4" Backset

USA

| ITEM # | DESCRIPTION |
|------------------|---|
| EWP-300 | Alarm Lock T2 & T3 |
| PB, S | 5" x 14" |
| EWP-320 | Best 93K |
| PB, S | 5-1/2" x 12-1/2" |
| EWP-500 | Kaba E-Plex 2000 |
| Finish | 5" x 14" |
| EWP-501 | Kaba E-Plex 5700 |
| S | 5" x 14" |
| EWP-541 | Medeco & Marks Levers |
| PB, S | 4-3/4" x 5-1/2" |
| EWP-542 | Marks I-Q |
| PB, S | 5" x 15" |
| EWP-545 S | Mas Hamilton Power Levers 5" x 15" |
| EWP-660 | Simplex & Kaba from Knob Lock 5" x 9" |
| EWP-661 PB, S | Simplex & Kaba from Knob Mortise 5" x 14" |
| EWP-670 | Sargent 6500 Series |
| S | 4-3/4" x 5-1/2" |
| EWP-671 | Sargent 6500 Series |
| PB, S | 4-3/4" x 9" |
| EWP-680 | Schlage Cobra |
| S | 5" x 12" |
| EWP-681 | Schlage Cobra |
| PB. S | 5" x 14" |

FLAT COVER PLATES

Includes Inside and Outside Plates ITEM # DESCRIPTION EWP-IN10-FP-Kaba Simplex 1000/5000 EWP-IN15-FP-Alarm Lock Trilogy S EWP-IN20-FP-Schlage D, ND, NDE Series s EWP-IN434-FP-Sargent Passport 8200 PG Offline EWP-IN482-FP-Sargent IN Series CYC s EWP-IN482-Sargent IN Series Mortise EWP-IN510-FP-Schlage CO Series CYC Finish s EWP-IN510-Schlage CO Series Mortise EWP-IN500-FP-Schlage AD Series CYC Finish EWP-IN500-MORT-FP-Schlage AD Series Mortise Finish

Full List of Flat Plates on Page 12-13

Samples of Specialty Plates





VIEW ENTIRE SELECTION OF WRAP PLATES AND FLAT PLATES



ONLINE AT PRO-LOK com



Secure Today, Protect Tomorrow.

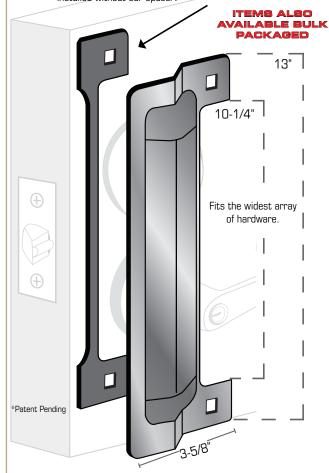


- New Installation Spacers
- **New Finish Options**
- Attractive Display Packaging


Latch Protectors



When needed, our spacer allows the latch protector to be installed if there is a large offset between the door and the frame. In many instances latch protectors could not be properly installed without our spacer.



LEVEL 3 SECURITY



LEVEL 2 SECURITY



LEVEL 1 SECURITY



Additional Spacers **ELP-240-X8P** 3/pack

Sex Bolts Available: Item: ZELP-SCREW-SB

Sex Bolt Set w/Allen Wrench

ELP-240-

Latch Protector w/ no pin 13" x 3-5/8"

- Accommodates a wide variety of locks
- Includes 1 spacer to adjust offset between door and jamb
- Designed for out-opening doors
- 15/box
- 1/4" offset

AB, AL, B, C, DU, S

ELP-240-1-Latch Protector w/ 1 pin 13" x 3-5/8"

- · Accommodates a wide variety of locks
- · Includes 1 spacer to adjust offset between door and jamb
- · Designed for out-opening doors
- 15/box
- 1/4" offset

AB. AL. B. C. DU. S

ELP-240-2-

Latch Protector w/ 2 pins 13" x 3-5/8"

- · Accommodates a wide variety of locks
- · Includes 1 spacer to adjust offset between door and jamb
- Designed for out-opening doors
- 15/box
- 1/4" offset

AB, AL, B, C, DU, S

AB - ANTIQUE AL - ALUMINUM B - BRASS C - CHROME DU - DURONODIC PB - POLISHED BRASS PC - PRIME COAT Stock Finishes Are Listed Under Each Part Number. Additional Finishes Are Available Upon Request. ** All Items Display Packaged Unless Noted



When needed, our spacer allows the latch protector to be installed if there is a large offset between the door and the frame. In many instances latch protectors could not be properly installed without our spacer.









Additional Spacers **ELP-250-X8P** 3/pack

Sex Boits Available: Item: ZELP-SCREW-SB

Sex Bolt Set w/Allen Wrench

ELP-250-

atch Protector w/ no pin 11" x 3"

- · Accommodates a wide variety of locks
- Includes 1 spacer to adjust offset between door and iamb
- Designed for out-opening doors
- 15/box
- 1/4" offset

AB, AL, B, C, DU, S

ELP-250-1-

.atch Protector w/ 1 pin

- 11" x 3"
- · Accommodates a wide variety of locks · Includes 1 spacer to adjust offset between door and iamb
- Designed for out-opening doors
- 15/box
- 1/4" offset

AB, AL, B, C, DU, S

ELP-250-2-

Latch Protector w/ 2 pin 11" x 3"

- · Accommodates a wide variety of locks
- · Includes 1 spacer to adjust offset between door and jamb
- Designed for out-opening doors
- 15/box • 1/4" offset
- AB, AL, B, C, DU, S

AL = ALUMINUM B = BRASS C = CHROME DU = DURONODIC PB = POLISHED BRASS PC = PRIME COAT 8 = STAINLESS W = WHITE STEEL *Stock Finishes Are Listed Under Each Part Number. Additional Finishes Are Available Upon Request. ** All Items Display Packaged Unless Noted





ELP-100-

atch Protector - 7" Interlocking

- · Designed for in-opening doors
- · Deters spreading the door from the
- · Compatible with deadbolts and locksets
- Size: 7" x 5/8"
- 10/box

AL, B, C, DU



Latch Protector - 12" Interlocking

- · Designed for in-opening doors
- · Deters spreading the door from the
- · Compatible with deadbolts and locksets
- Size: 12" x 5/8"
- 10/box

AL, B, C, DU



ELP-120-

Latch Protector - T Style

- · Designed for use on in and out-opening
- · Deters tampering of bolt and latch • Size: 6" x 1-13/16"
- 10/box

AL, B



Latch Protector - 6"

Center Rose

- · Protect the latch or deadbolt
- · For out-opening doors
- · Compatible with deadbolts, and locksets
- Size: 6" x 2-13/16" • 10/box

AL. B. C

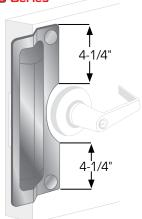


3" Center Rose

- · Accepts up to a 3-1/2" rose
- · For right or left handed doors
- · Compatible with deadbolts, and locksets
- 22/box



ELP-220 Series



ELP-220-

Latch Protector - 11" x 3" Center Rose

- · Designed for out-opening doors
- Accepts up to a 3-1/2" rose · For right or left handed doors
- For all backsets, deadbolts, and locksets

AL. B. C. DU. S

Anti-Spread Pin Options Available ELP-220-1 or ELP-220-2

Spacers Available

ZELP-SCREW-SB Sex Bolt Set w/Allen Wrench

ELP-220-X8P 3/pack ELP-300-

2" 6-1/2" 1-1/2"

1-3/4"

12"

Latch Protector -Narrow Stile Door

- · Designed for out-opening narrow stile doors
- 1 bolt and 1 drive rivet included
- 6-1/2 X 3-1/2" 5/box

AL, DU

ELP-210-

atch Protector - 7" x

- Designed for out-opening doors



AL, B, C, DU, S

ELP-310-



- · Designed for out-opening doors
- 10/box

AL, DU



Need A Custom Product Or Custom Finish? Contact Our Custom **Department Today!**

- ANTIQUE AL - ALUMINUM B - BRASS C - CHROME DU - DURONODIC PB - POLISHED BRASS PC - PRIME COAT 8 - STAINLESS W - WHITE BRASS s Are Listed Under Each Part Number. Additional Finishes Are Available Upon Request.



Strike Plates






ESP-100-

Strike Plate - "T"

- Size: 1-1/8" x 2-3/4"
- Replaces old strike plates
 Fits in standard "T" cut out
- Screws provided
- 10/box



B, C



ESP-131-

Strike Plate - Double Lip

- Fits double locks with 5-1/2" or 6" centers
- Size: 11" x 1-5/8"
- 10/box



Strike Plate - Full Lip

- Size: 2-1/4" x 1-1/8"
- · Replaces standard strike plates
- · Fits in standard residential holes
- Wood screws provided
- 25/box

AB, B, C

Strike Plate - 6" Security

• Size: 6" x 1-1/8"

ESP-141-

• Size: 7-3/4" x 1-5/8"

strength and security

· Reinforces door jamb for added

· Deters tampering and kick-ins • Includes 1-1/4" and 3" long screws

• Six 1-1/2" long screws included for additional holding power

Strike Plate - 7-3/4" Security

- 10/box

B, C

В

В



ESP-110-

Strike Plate - Security Lip

- Size: 8" x 1-1/4"
- · Reinforces door jamb for added strength and security
- Deters tampering and kick-ins
 Includes 1-1/4" and 3' screws
- 10/box

В

- Strike Plate Large Lip • Size: 4-7/8" x 1-1/4"
- · Covers smaller strike plate holes
- 2-1/2" long screws for added security
- 10/box

ESP-120-BULK

10/box

В



Strike Plate - 3-5/8" Security

- Size: 3-5/8" x 1-1/4"
- · Reinforces door jamb for added strength and security
- Deters tampering and kick-ins
- Includes 1-1/4" and 3" long screws
- 10/box

• 10/box

В



ESP-130-Finish

Strike Plate - Double Lip w/ 3-5/8" Center

- Size: 11" x 1-5/8"
- Fits double locks with 3-5/8" or 4" centers
- 5/box

ESP-143-

Strike Plate - 4-7/8" Security

- Size: 4-7/8" x 1-1/4"
- · Reinforces door jamb for added strength and security
- · Deters tampering and kick-ins
- Includes 1-1/4" and 3" long screws

В



Need A Custom Product Or Custom Finish? Contact Our Custom Department Today!

AB = ANTIQUE AL = ALUMINUM B = BRASS C = CHROME DU = DURONODIC PB = POLISHED BRASS PC = PRIME COAT S = STAINLESS *Stock Finishes Are Listed Under Each Part Number. Additional Finishes Are Available Upon Request. ** All Items Display Packaged Unless Noted

В





ESP-150-

Strike Plate - High Security Box Strike

- Size: 4-7/8" x 1-1/4"
- · Box encloses bolt
- · Reinforces door jamb for added strength and security
- · Deters tampering and kick-ins
- Includes 2" long screws
- 5/box

B, C

С

С

ESP-170-

Strike Plate - Mortise

- Size: 4-7/8" x 1-1/4"
- Bulk packaged 1/poly bag
- 50/box



ESP-172-

Strike Plate - Large Lip

- Size: 4-7/8" x 1-1/6"
- · Covers small strike plates holes
- · Covers damaged wood
- · Metal and wood screws provides

10/box





Strike Plate - Small Adjustable

- Size: 2-3/4" x 1-1/8"
- Adjustable plate allowing for a tighter fit of the door to the frame and
- weather stripping
- 10/box

В

S



ESP-171-

Strike Plate - ANSI Lip

- Size: 4-7/8" x 1-1/4"
- · Wood and machine screws included
- Bulk packaged 1/poly bag
- 50/box



ESP-181-

Strike Plate - Large Adjustable

- Size: 4-7/8" x 1-1/4"
- · Adjustable plate allowing for a tighter fit of the door to the frame and weather stripping
- 10/box

В















AL = ALUMINUM B = BRASS C = CHROME DU = DURONODIC PB = POLISHED BRASS PC = PRIME COAT e Are Listed Under Eech Pert Number. Additional Finishes Are Available Upon Request.



Residential & Commerical Security



EAP-100-

Adaptor Plate - 2-5/8"

- · Covers up wood damage around lock
- · For mortise and rim cylinders
- 1-1/4" inside hole diameter
 2-5/8" outside diameter
- Includes 1 part
- 10/box

В

EAP-110-

Adaptor Plate - 2-3/4"

- Changes 2-1/8" bore to 1-1/2" bore
- · Covers up wood damage around lock
- 1-1/2" inside hole diameter
- 2-3/4" outside diameter
- Includes 2 parts

25/hox

B. C

EAP-120-

Adaptor Plate - 3-1/2"

- · Covers up wood damage around lock
- For locks with a 2-1/8" bore
- Convert 2-3/8" to 2-3/4" backset
- Allows for use on Grade 1 key-in-lever locks on 1-3/8" door • 2-1/8" inside hole diameter
- 3-1/2" outside diameter
- Includes 2 part
- 25/box

AB. B. C

EHC-100-

Hole Cover - 2-5/8"

- Hole cover for 1-1/2" or 2-1/8" holes

B. C. PC

EHC-100-PC-BULK

Hole Cover - 2-5/8"

- Hole cover for 1-1/2" or 2-1/8" holes • 10/box

EDK-100-

Knob Set - Brass w/Spindle

- · Solid brass knob set
- · Spindle included
- 5/box packaged

EDK-101-

Knob Set - Glass w/Spindle

- · Solid glass knob set
- Spindle included
- 5/Bulk

Glass



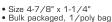
EFP-100-

- Filler Plate 8" x 1-1/4" · Converts 86 cut out to 161 prep
- 3/8" off center line
- Bulk packaged, 1/poly bag
- 25/box

PC

EFP-110-

Filler Plate - 4-7/8" x 1-1/4"



• 25/box

PC

EFP-120-

Filler Plate - 2-1/4" x 1-1/8"

- Size 2-1/4" x 1-1/8"
- Filler plates for 161 cut-out
- Bulk packaged, 1/poly bag
- 25/box

EFP-130-Filler Plate - 8" x 1-1/4"

- Size 8" x 1-1/4"
- · Filler plates for 86 mortise lock cut-out
- Bulk packaged, 1/poly bag
- 25/box

PC

EFP-131-Filler Plate - 2-1/4" x 1"

- Size 2-1/4" x 1"
- Filler plates for 160 cut-out
 Bulk packaged, 1/poly bag
- 25/box

PC



Need A Custom Product Or Custom Finish? Contact Our Custom **Department Today!**

AB = ANTIQUE AL = ALUMINUM B = BRASS C = CHROME DU = DURONODIC PB = POLISHED BRASS PC = PRIME COAT S = STAINLESS W = WHITE *Stock Finishes Are Listed Under Each Part Number. Additional Finishes Are Available Upon Request. ** All Items Display Packaged Unless Noted



EDL-100-

Door Guard - Swing Bar



- Size: 2-1/2" x 4"
- · Works on in-opening doors

Door Guard - Chain

• Size: 2-1/4" x 4-1/4"

· For wood or metal doors

· Extra long screws included

• 10/box

EDL-110-

3-5/8"

10/box



Door Guard - Security Foot Bolt

- 4" foot bolt
- · Provides extra strength and security for wood doors
- · Deadlocking latch bolt
- 10/box

EDV-100-

Door Viewer - 160° 1/2" Small



- Clear lens
- · Scratch proof lens
- Moist/water proof
- For doors 1-3/8" to 2" thick
- 1/2" barrel diameter
- 10/box EDV-120-

PR

C

EDL-130-

Door Guard - Key Locked



- Size: 2-1/4" x 4-1/4"
- · Lock and unlock from the inside and
- · Key lock with 2 keys included

В

AB. B

Door Viewer - 190° 1/2" Medium



- Scratch proof lens
- Moist/water proof
- For doors 1-3/8" to 2" thick
- 1/2" barrel diameter
- 10/box

C, PB

EDL-140-

Door Guard - Multi-Purpose Keyed Bolt



- Use on doors or cabinets
- · Option for a flush mount
- · 5 wafer cylinder for added security . Key lock with 2 keys included, Y13 Keyway
- Plated steel
 - 10/box

В

EDV-130-Door Viewer - 160° 1"



- · Super wide view lens
- Scratch proof lens Moist/water proof
- For doors 1-3/8" to 2" thick
- 1" barrel diameter
- 10/box

Large

PR

EDL-152-

Door Guard - Security Chain Bolt



- · Provides extra strength and security for wood doors
- · Ideal for in-swinging or out-swinging double doors, garages, etc.
- 1∩/hnx

С

EFL-100-

Privacy Flip Lock

- Size: 2-3/4" x 1-1/2"
- · For in-opening doors
- · Left or right handed doors
- 10/box

B. W



Need A Custom Product Or Custom Finish? Contact Our Custom **Department Today!**

AB - ANTIQUE AL - ALLIMINUM B - BRASS C - CHROME DU - DURONODIC PB - POLISHED BRASS PC - PRIME COAT S - STAINLESS W - WHITE Stock Finishes Are Listed Under Each Part Number. Additional Finishes Are Available Upon Request. ** All Items Display Packaged Unless Noted





ELK-110-

Hasp Lock - 4-1/2

- Size: 4-1/2" x 1-1/2"
- · Use on doors, gates, trunks, or boxes
- · Keyed for additional protection
- Available keyed alike or keyed different 10/box

Locked





Hasp Lock - 2-1/2

- Size: 2-1/2" x 1-1/2"
- · For in-opening doors
- · Left or right handed doors
- · Available keyed alike or keyed different
- 10/hox

Locked Position



ELK-130-

Showcase Lock

- · Locks sliding glass doors
- Keyed lock with 2 keys included
- 25/box

C

C

С

EPL-100-

Patio Door Lock - Lever



5"-1/2"

- 2" X 5/8"
- Inside and outside sliding doors
- Locks door in fully closed and ventilation positión
- 19/box

ΑL

EPL-101-

Patio Door Lock - Top Knob



- Size: 1-1/2" x 2-1/4"
- Inside and outside sliding doors Locks door in fully closed and ventilation position
- 10/box

AL, W

EPL-102-

Patio Door Lock - Pull Pin



- Size: 2" x 1-3/4"
- · Inside and outside sliding doors
- · Locks door in fully closed and ventilation position
- 10/box

ΛΙ



Patio Door Lock - Keyed

- Size: 1-1/8" x 1-3/4"
- Inside and outside sliding doors · Locks door in fully closed and
 - ventilation position
- Keyed lock with 2 keys
- 10/box

AL



EPL-105-

Patio Door Lock - Keyed Lever

- Size: 2-1/4" x 2
- Inside and outside sliding doors
- · Locks door in fully closed and ventilation position
- Key lock with 2 keys
- 10/box

ΑL

EPL-106-

Patio Door Lock - Keyed Large Rectangle

- Size: 6" x 1-1/8"
- · Heavy-duty steel bolt
- · Use on inside and outside sliding doors
- Key lock with 2 keys
- 10/box

AL. W



EPL-108-

Patio Door Lock - No Key Large Rectangle

- Size: 6" x 1-1/8"
- · Heavy-duty steel bolt
- · Use on inside and outside sliding doors
- No key required

W



Need A Custom Product Or Custom Finish? Contact Our Custom Department Today!

AB = ANTIQUE AL = ALUMINUM B = BRASS C = CHROME DU = DURONODIC PB = POLISHED BRASS PC = PRIME COAT S = STAINLESS s Are Listed Under Each Part Number. Additional Finishes Are Available Upon Request.



EPL-110-

Patio Door Lock - Pin



- · Lock and unlock door quickly
- Pin locks in place
- · Cut to length
- 10/box

ΑL

EPL-111-

Patio Door Lock - Side Knob

- Size: 2" x 2-1/4"
- Inside and outside sliding doors
- Locks door in fully closed and ventilation position
- 20/box

AL

Window Lock - Single Wing Nut

- · Works on top and bottom tracks
- 1 wing nut
- 10/box



EWL-120-

- Window Lock Lever
- Easy to use lever
- Works on most sliding windows • No tools required for installation
- 10/box

ΑL

Window Lock - Wood Sash Keyed

- · Key locking prevents breaking the
- · 2 keys included
- 10/box

ΑL

- glass and easily unlocking the window · Locks and unlocks quickly

EWL-150-

Window Lock - Double Wing Nut

- Works on top and bottom tracks
- 2 wing nuts
- 10/box

AL

Visit PRO-LOK.com for more products!

В

PRO-LOK[®]

Full Line of:

- Auto Opening Kits
- Auto Opening Tools
- Auto Opening Lights
- Blue Punch Key Machines
- · Door Installation Tools
- Key Decoders
- Key Hooks
- Locksmith Tools
- Lock Picks
- Safe Bits



Full Line of:

- · Adaptor Plates
- Door Knobs
- Door Viewers
- Filler Plates
- Hole Covers
- · Latch Protectors
- · Patio Door Locks
- · Strike Plates
- Window Locks
- Wrap Plates



Full Line of:

- · Key Identification/Tags
- Coils
- Pull-a-Parts
- C-Clips
- Key Reels/Badge Pulls
- Belt Hooks
- Key Hiding
- · Chains/Necklaces
- Lanyards/Wrist Straps
- Split Rings

AL = ALUMINUM B = BRASS C = CHROME DU = DURONODIC PB = POLISHED BRASS ss Ars Listed Under Each Part Number. Additional Finishes Are Available Upon Request. ** All Items Display Packaged Unless Noted



Automotive Tools



AK42-MEGA: 13 PC MEGA LONG REACH KIT

This 13 piece updated kit includes everything needed to gain entry into a vehicle. From a variety of car opening tools to lock picks, there is nothing this kit can't do.



Item: AO42-LA Description: 58" Long Reach Tool w/ Neon Glow Tip. Notes: Unlocks most vehicles, smaller diameter for easy insertion, powder-coated Applications: All* Vehicles



Item: AO86

Item: AO65 Description: Inflatable

Pump Wedge

Applications: All Vehicles

Size: 6.25" x 13.5" x 1.75"

Notes: Rounded Corners & stiff interior backing for easy insertion

Description: Lock Lifter Tool



Creates space between the door and the frame to allow for quick insertion of the Pump Wedge to perform Long Reach Car Openings.



Applications: Late model vehicles

Item: AO10 Description: Original Slim Jim Size: 22.5" x 0.75" x 0.035"

Item: AO42SL

Applications: Vehicles with Vertical Buttons

Description: Door, Paint, Window Defender Applications: All Vehicles

Item: AO64-A Description: Mini Plastic Wedge Notes: Made from impact resistant plastic

Item: AO60

Description: Double Sided Wedge

with a unique crown for better wedging



Notes: Made from impact resistant plastic. The varying height design allows for adjustment for different doors





Item: Pick Starter Kit

Description: Includes 3 picks and an 8 page mini instructional book. Picks made from Tempered stainless steel.

U S A



Notes: Made from non-marring high grade rubber





AK42-LA: 58" LONG REACH KIT

This 4 piece 58" Long Reach Tool Kit is designed to enter into the passenger compartment of vehicle through the door using wedges and/or door jack type tools.





Description: 58" Long Reach Tool w/ Neon Glow Tip. Item: AO42-LA Notes: Unlocks most vehicles, smaller diameter for easy insertion, powder-coated Applications: All* Vehicles



Item: AO65

Description: Inflatable Ballistic

Pump Wedge

Applications: All Vehicles

Size: 6.25" x 13.5" x 1.75"

Notes: Rounded Corners & stiff interior backing for easy insertion



Item: AO42SL

Description: Door, Paint, Window Defender

Applications: All Vehicles



Item: AO67

Description: Mini Rubber Wedge

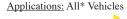
Notes: Made from non-marring high grade rubber

AK42-LAXL: 76" LONG REACH KIT

This 4 piece 76" Long Reach Tool Kit is designed to enter into the passenger compartment of vehicle through the door using wedges and/or door jack type tools.

USA

Item: AO42-LAXL Description: 76" Long Reach Tool w/ Neon Glow Tip. Notes: Unlocks most vehicles, smaller diameter for easy insertion, powder-coated







Item: AO65

Description: Inflatable Ballistic

Pump Wedge



Size: 6.25" x 13.5" x 1.75"

Notes: Rounded Corners & stiff interior backing for easy

insertion



Item: AO42SL

Description: Door, Paint, Window Defender

Applications: All Vehicles



Item: AO67

Description: Mini Rubber Wedge

Notes: Made from non-marring high grade rubber

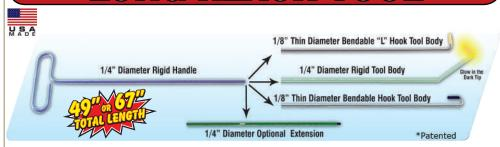




ONLINE AT PRO-LOK.com



TM



NO COUPLERS

A coupler is commonly used to screw 2 pieces of tool together to make one longer tool. A coupler needs to be made of a considerably thicker diameter than the material making up the two tool pieces. The Pro-Lok design does not use couplers. One half of the tool screws directly into the other half (without a coupler). This feature allows for a smooth and smaller diameter tool. This is a very important feature because you won't have to wedge the door or window wider to allow room for the coupler.

5 PIECE "USER CHOICE"

Our patent pending tool is unlike any other. Different vehicles and opening methods may require or at the very least are easier to perform with the right shape or designed "tool body". Our 1/4" diameter "handle" provides firm and stiff tool control and attaches to your choice of 3 different "tool bodies" and one longer reach "extension". You simply choose the "tool body" that will best suit the vehicle and opening method that you are performing and screw it directly into the handle. In some instances, if you need longer reach from your tool, the 18" extension screws between the "handle" and the "tool body" to make your long reach tool up to 67" long.

COMPACT

You will look very professional with the best compact case available. Not just for easy storage in your truck or car but also providing a custom place for each tool. No searching for lost tools. No tools all tangled together.

EXTRA LENGTH WHEN NEEDED

Some vehicles require extra length in your long reach tool. Reaching the locking button, reaching the console or across the car is impossible with some tools. The Pro-Lok Quick Change TM Long Reach tool provides you the best of both worlds. The shorter long reach tool (just the handle and body) is used for most openings. It provides you with better control and use of the tool. When you are faced with a vehicle that requires a little more length, simply screw the 18" "extension" between the "handle" and the "body".

GLOW IN THE DARK TIP

The rubber protective tip on PRO-LOK's 1/4" tool body is made of a specialty formulated glow in the dark material. This feature comes in handy on some openings at night. You can easily see the tip of the tool guiding it inside the vehicle while pushing or pulling the desired unlocking feature.





AKUC: 18 PIECE ULTRA COMBO KIT

The 18 Piece Ultra Combo Car Opening Kit is a mix of the most popular traditional car opening tools strategically fit into the lid of the case as well as an assortment of 5 "Quick Change" Long Reach Tools custom fit into the bottom of the specialty molded case. Simply choose the "Tool Body" that best suits the vehicle opening method. Screw the chosen "Tool Body" directly into the handle for a seamless design. The 1/4"tools body comes with a glow in the dark tip for easy openings at night.

Base includes: 5pc Long Reach Tool • Pump Wedge• 2 Rubber Wedges • 2 Plastic Wedges • Protective Tool Sleeve Lid includes: Slim Jim • 2 Linkage Tools • Under-the-Window Tool • Wedge Starter • 2 Instructional Booklets



AKUL: 12 PIECE ULTRA LONG REACH KIT

The 12 Piece Ultra Long Reach Car Opening Kit is a mix of the most popular traditional car opening tools strategically fit into the lid of the case as well as an assortment of 5 "Quick Change" Long Reach Tools custom fit into the bottom of the specialty molded case. Simply choose the "Tool Body" that best suits the vehicle opening method. Screw the chosen "Tool Body" directly into the handle for a seamless design. The 1/4" tools body comes with a glow in the dark tip for easy openings at night.

Base includes: 5pc Long Reach Tool ● Pump Wedge● 2 Rubber Wedges ● 2 Plastic Wedges ● Protective Tool Sleeve Lid includes: 2 Instructional Booklets





A042-LA: 58" LONG REACH TOOL

The versatile 58" in. Long Arm Car Opening Tool is designed to enter into the passenger compartment of the vehicle through the door using wedges and/or door jack type tools. The soft vinyl Bright Glow Yellow Tip allows for easy lock manipulation.



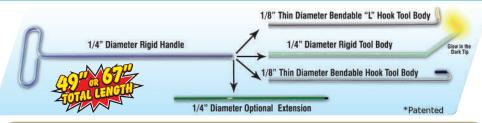


A042-LAXL: 76" LONG REACH TOOL

The versatile 76" in. Long Arm Car Opening Tool is designed to enter into the passenger compartment of the vehicle through the door using wedges and/or door jack type tools. The soft vinyl Bright Glow Yellow Tip allows for easy lock manipulation.







A042-QC1: QUICK CHANGE LONG REACH TOOL

The 3 Piece Quick Change Long Reach Tool is designed to unlock many vehicles through the passenger door using wedges and/or door jack type tools. Features a specialty formulated Glow-in-the-Dark tip and 18" in. extension arm which may be mounted between the rigid 'handle' and 'tool body' without using a bulky coupler.



A042-QC2: QUICK CHANGE LONG REACH ACCESSORY

The 2 Piece Quick Change Long Reach Accessory Tools features a thin diameter body which screw directly into the AO42-QC1 'handle' or 18" in. extension without the use of a bulky coupler. The thinner material may provide less wedging or stress on the vehicle while still easily bending to pull or push on the desired unlocking feature.



A042SL: LONG REACH TOOL SLEEVE



Use the Long Reach Tool Sleeve to protect the glass, weather stripping, paint, and edge of the door from tools while performing an auto opening. The Long Reach tool is fed through the sleeve to avoid contact with the vehicle

A085: EURO STRIP TOOL

The flexible design allows technicians to bypass doors on foreign and domestic vehicles and attack vertical buttons. Machine cutout with a heavy duty rubber band for extra strength. Full Color Instructions included.

A086: LOCK LIFTER TOOL



Use the Long Reach Tool Sleeve to protect the glass, weather stripping, paint, and edge of the door from tools while performing an auto opening. The Long Reach tool is fed through the sleeve to avoid contact with the vehicle



A068: DOOR GAPPER DUAL TOOL

The double sided Door Gapper Dual Tool makes Auto Entry easy! This tool helps create space between the door and the frame to allow for quick insertion of the Pump Wedge to perform Long Reach Car Openings.

- Door Jack Tool on one end, Wedge on the other
- Easily creates a gap for Long Reach Tool
- Soft rubber bumper for extra protection



A065: PUMP WEDGE



The Pump Wedge is a unique and versatile tool for expanding openings to unlock vehicles. The inflatable wedge made of non-marring ballistic material and has rounded corners for easy entry. Includes a stiff interior for extra strength and easier insertion.

Lifetime Warranty from manufacturer's defect.

Size: 6.25" W x 5.5" L



AO65-VXL: XL PUMP WEDGE



The Extra Large Pump Wedge is a larger version of the popular AO65 Pump Wedge. Made of non-marring ballistic material and has rounded corners for easy entry. Includes a stiff interior for extra strength and easier insertion.

Size: 9.0" W x 6.93" L Lifetime Warranty from manufacturer's defect.





AL6000: PROGLO SUCTION LIGHT

The Pro-Glo Hands-Free light uses a suction cup to rest on the exterior of vehicle's windshield, illuminating the desired work area so the entry technician can see to manipulate the interior locking mechanisms. A great accessory to any Long Reach Tool, the Pro-Glo features 6 powerful and uniquely angled LCD lights to throw light on specific area of the vehicle's interior.



RO-LO

AOGO: DOUBLE SIDED WEDGE



Made of high impact plastic to assist in expanding opening in order to unlocking vehicles. The varying height design on each side (1/2" and 3/4") allows technicians to adjust to doors with varying flexability.

Full Color Instruction Included

A061: GRAY RUBBER WEDGE



The Grey Rubber Wedge is made from heavy-duty nonmarking high grade rubber to assist in expanding openings in order to unlock vehicles

Size: 4.75" x 2" x 1-3/8"

Full Color Instruction Included

A064: MINI WEDGE DUO



The Mini Duo Orange Wedge with a unique crown makes expanding even tight doors easy. Includes a set of two (2) wedges.

Size: 4.5" x 1" x 1"

Full Color Instruction Included

AO67: MINI RUBBER WEDGE



The Grey Rubber Wedge is made from heavy-duty nonmarking high grade rubber to assist in expanding openings in order to unlock vehicles

Size: 4.75" x 1" x 1-3/8"

Full Color Instruction Included

LT216: STRAMER REMOVER TOOL



The Stramer Remover Tool removes the steering column lock plate retainer ring on GM "Square Column" vehicles.

LT410: CLIP ZIP DOOR PANEL TOOL



This quick and easy to use tool slides down the door frame to remove the panel clips and separate it from the door body without damage to the panel or clip.

LT413: FLAT DOOR PANEL TOOL



This is a "spatula" style door clip remover. The tool slips around the base of the door clip, between the car door panel and the steel door, to carefully pry the door panel clip free from the door.

LT450: FACE CAP REMOVAL PLIERS



The versatile Face Cap Removal Pliers safely and easily removes face caps from domestic and foreign auto locks.

LT460: WINDOW CRANK TOOL



The Window Crank Tool slips behind the window crank and removes the spring clip making manual window crank removal easy and risk-free.

LT740: FACE CAP CLINCHER TOOL



The Face Cap Clincher Tool quickly and easily crimps the tabs on replacement auto lock caps of foreign and domestic vehicles.

VIEW ALL TOOL OPTIONS



ONLINE AT PRO-LOK.com

PRO-LOK®

A001: SLIDE LOCK TOOL

Actually two (2) tools in one. The Slide Lock tool opens foreign and domestic vehicles with both horizontal locking devices and vertical buttons.



A014: WINDOW VENT SET

The 2 pc Vent Window Set allows you to vent windows on cars, trucks, and van doors.



Д.

A027: HANDLE OPENER TOOL

Designed to access and manipulate pull handles on vehicles that have stiffer handle springs such as certain BMW, Mercedes and Land Rovers.



A031: BUTTON LIFTER TOOL

Designed to reach under windows to unlock vehicles with raised vertical buttons. Simply remove the protective cap and use the precision ground tip.



A034: NARROW TOOL

The Narrow tool is designed to go under the window and inside the car to unlock the door.



A036: LONG TOOL

Designed to stretch under the window of a variety of vehicle types for hard to reach activators.



VIEW ALL TOOL OPTIONS



ONLINE AT **PRO-LOK**.com

A024: HANDLE OPENER TOOL

Designed to access and manipulate closed pull handles on vehicles that have stiff handle springs or which require higher pull strength.



A028: FAT TOOL

The Fat Multi-Car Opening Tool is designed to bypass window regulators that run the length of the window glass.



A032: WIDE EXTRA LONG TOOL

Designed to have a wide reach and extra long length for use on multiple cars with locking mechanisms that were just out of your reach.



A035: WIDE TOOL

The Wide Tool is designed to access a variety of vehicle types with wide door panels.



A039: DOUBLE SLIDE TOOL

The Double Slide Tool is a multi-functional tool with a short reach for narrow doors and a reverse tip for reaching under horizontal linkage.



PRO-LOK.com

Phone: **866.679.<u>1366</u>**

43

PRO-LOK®

VIEW ALL TOOL OPTIONS



ONLINE AT PRO-LOK .com

A045: LOOP-D-LOOP TOOL



Fed in under the window, the 'loop' is fixed around the straight or mushroom style button head and pulled tight, then lifted up to unlock. The heavy duty coated wire is securely crimped.

A095: TOOL USAGE INSTRUCTION



The 52 page Tool Usage and Instruction Booklet is a great resource for understanding different auto locking systems and how to use our tools for car openings. Keep on hand for most car opening situations.

A010: THE ORIGINAL SLIM JIM

The Original Slim Jim is still the best for opening cars. The Slim Jim design unlocks a variety of foreign and domestic vehicles. Made of stainless steel. Full Color Instructions included. Lifetime warranty from manufacturer's defect.

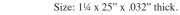
Size: ¾" x 22½" x .032" thick.





A011: SUPER SLIM JIM

The Super Slim Jim is wider and thicker than the Original Slim Jim. Designed to unlock many foreign and domestic vehicles. Made of stainless steel. Full Color Instructions included. Lifetime warranty from manufacturer's defect.







A025: EZ SLIM JIM

The E-Z Jim is a medium thickness Slim Jim designed to unlock a wide variety of foreign and domestic vehicles. Made of stainless steel. Full Color Instructions included. Lifetime warranty from manufacturer's defect.

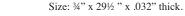
Size: 1" x 25" x .042" thick.





A030: EXTRA LONG SLIM JIM

The 30" in. Extra Long Slim Jim is like the Original Slim Jim, but designed to reach even the deepest linkage. Made of stainless steel. Full Color Instructions included. Lifetime warranty from manufacturer's defect.









Lock Picking Tools



Picks with Handles

Double Ball Pick with Handle

PKX-DM-H

Double Ball Mountain with Handle

PKX-HDL-H

Large 1/2 Diamond with Handle

PKX-HDS-H

Small 1/2 Diamond with Handle

PKX-KE-H

Key Extractor with Handle

PKX-LC-H

Large Comb with Handle

PKX-LH-H

Large Hook with Handle

РКХ-МН-Н

Medium Hook with Handle

PKX-SB-H

Small Ball with Handle

PKX-SC-H

Small Comb with Handle

PKX-TR-H

Traditional Rake with Handle

Picks without Handles

Double Ball Pick - Plain

PKX-DM-P

Double Ball Mountain - Plain

PKX-HDL-P

Large 1/2 Diamond - Plain

PKX-HDS-P

Small 1/2 Diamond - Plain

PKX-KE-P

Kev Extractor - Plain

PKX-LC-P

Large Comb - Plain

PKX-LH-P

Large Hook - Plain

PKX-MH-P

Medium Hook - Plain

PKX-SB-P

Small Ball - Plain

PKX-SC-P

Small Comb - Plain

PKX-TR-P

Traditional Rake - Plain

MISC. PICKS AND TENSION WRENCHES

PKX-TW-F

Forked Tension Wrench

PKX-TW-L Light Tension

PKX-TW-M Medium Tension

PKX-TW-R

Rigid Tension Wrench

PKX-TW-TL Long Twist Tension

PKX-TW-TS Short Twist Tension

PKX-DR-C

Diamond Comb Rake

PKX-HR-C

Comb Hook / Rake



PKX-11: 11 Picks and Case Set

Includes 3 picks with stainless steel handles, 3 standard picks, a double ended slim line pick, broken key extractor, and 3 tension wrenches in a soft leather snap case.



PKX-20: 20 Picks and Case Set

Includes 14 assorted picks (6 with rivetless stainless steel handles), a broken key extractor and 5 tension wrenches in a soft leather zip





PKX-62: 62 Picks and Case Set

This is the complete pick set. Open the quality zippered leather case and you will find the finest lock picks made. The PKX-62 includes an array of hooks, diamonds, balls, rakes, broken key extractors manufactured from tempered stainless steel and featuring our rivetless stainless steel handles that provide maximum picking comfort, six tension wrenches, and our PKX-WP5 warded pick set.



MAEZ2 EZ Picking Manual

Packed with full color cut-away illustrations and detailed instructions. Clearly written making it easy to understand the science of lock picking. More than 100 pages of the best information ever written on the subject of lock picking.



PKX-14: 14 Picks and Case Set

Includes 9 picks and a broken key extractor all manufactured of tempered stainless steel and with rivetless stainless steel handles. Includes 4 tension wrenches in a soft leather snap case.



PKX-32: 32 Picks and Case Set

Includes a variety of tempered stainless steel hooks, rakes, balls, diamonds, key extractors, and tension wrenches in a soft leather zip case.









] [| R(O)=] [(

Deluxe Ace Pick

For 7 pin tubular locks, picks left hand, right hand, and center allowing locks to be picked by 2 methods (each pin individually or all at once). Includes its own decoder. Manufactured out of aluminum and 12L14 steel featuring 1095 carbon spring steel picks. Glossy black anodized finish. Packaged in a custom wood box.



PKX-A1 7-Pin Ace Pick

Precision tool designed to easily open any standard 7-pin center Ace type lock. Set tension, insert, and rotate back and forth until the cylinder turns. Features a hard steel body, smooth sliding picking needles, knurled brass handles, & vinyl sleeves. Decoder included.



PKX-A3 8-Pin Ace Pick

Precision tool designed to easily open any standard 8-pin center Ace type lock. Set tension, insert, and rotate back and forth until the cylinder turns. Features a hard steel body, smooth sliding picking needles, knurled brass handles, & vinyl sleeves. Decoder included.



PKX-WP5 Warded Padlock Set

5 Piece pick set includes 5 stainless steel lock picks for common warded padlocks.



VIEW ALL TOOL OPTIONS



ONLINE AT PRO-LOK com

PKX-GUN-M Manual Pick Gun

Used by professions everywhere, the pick gun allows you to pick quickly. Includes 3 tips and a tension wrench. Limited lifetime warranty.



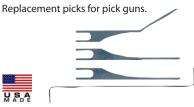
PKPS Padlock Shim Pick Set

Designed to use on both combination and key operated padlocks. 20 piece set. 4 sizes, 5 each.



PKXGUN-RP

Pick Gun Replacement Picks







Lock Tools



PRO-LOK

HARDPLATE DRILL BITS

- Designed For Safes & Drilling Difficult Material Such As Concrete & Stainless Steel.
- Tungsten Carbide With Diamond Ground Tips.
- Unique Negative Rake Angle & Shortened Chisel Edge That Increases Effectiveness & Reduces Tip Failure.
- O Hardened Shanks.

SB02: 3/16" X 6"

SB01: 3/16" X 3-1/2"

• Fast Starting & Faster Cutting.

SB05: 1/4" X 4"

SB06: 1/4" X 6"

SB11: 5/16" X 5"

SB12: 5/16" X 8"

SB15: 3/8" X 5"

SB16: 3/8" X 8"

SB17: 3/8" X 12"

SB20: 1/2" X 6"

SB21: 1/2" X 12"





MEDECO 4 3 2 1 SMALL PIN

MEDECO 6 5 4 3 2 1

AMERICAN 8 7 6 5 4 3 2 1

KD02

KD01

Key Decoder

Decoder for Kwikset, Schlage, Weiser, and Weslock.

Made from Stainless Steel





Key Decoder

Decoder for Medeco Small Pin, Medeco Large Pin, Master Padlock, and American Padlock.

PRO-LOK GS North Hariton Steet Orange, CA 92868 (714) 633-0681 Made from Stainless Steel



KD03



Key Decoder



Decoder for GM, Ford, Chrysler, and Ford 10 Cut.

Made from Stainless Steel



KD98



Kev Decoder



Decoder for ASSA.

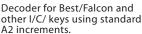
Made from Stainless Steel



KDIC



Key Decoder



Made from Stainless Steel



KDKW



Decoder for Kwikset.

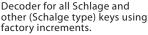
Made from Stainless Steel



KDSC



Key Decoder



Made from Stainless Steel

KEY HOOKS

Keys won't fall off of these hooks! Pliable, durable, colorful no-spill key hooks. Unique design securely holds 25-30 blanks per hook and won't allow the blanks to come off until needed. The special formula material eliminates breaking and drooping. Use with the Key Tag System below for the ultimate key board organization. 100 hooks per bag. Fits 1/8" pegboard.



KHBL

Blue Key Hooks

KHBLK

Black Key Hooks

KHBR

Brown Key Hooks

KHRE

Red Key Hooks

KHTE

Teal Key Hooks

KHWH

White Key Hooks



LT420



USA

Domestic Key Tag System U.S.A.

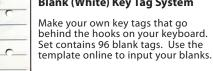
Organize residential & commercial keys on your board. Used behind key hooks. Set contains more than 1000 tags. Lists blank manufacturer



LT422



Blank (White) Key Tag System





LT423



Fluorescent Blank Key Tag System

Make your own key tags that go behind the hooks on your keyboard. 3 fluorescent colors: pink, orange, and yellow to help find popular blanks. Set contains 96 blank tags.



KeyCheck[™] Key Blank ID



An Ideal tool to train on key blank identification. Forms & holds the keyway on any sample key and allows you to match the right blank every time.







LT340

IC Rekey / Decode / Dump Tool

Several tools in one. Clear chambers and decode. Chamber cap and retainer sleeve staking feature. Holds the key cylinder and provides a place to dump the pins for decoding or disposal. Also acts as a holding fixture for rekeying.



LT341 IC Rekeying Ejector Pin







LT342 IC Rekeying Staking Tool





LT350

Single Plug Holder

The single plug holder will accommodate all Schlage full size plugs, including Primus plugs with side bars. The holder has 2 grooves for the side bar in Primus plugs, so any plug may be inserted from either end of the holder. Making it easy to insert pins into plug.



LT350-12

Multiple Plug Holder

Will accommodate up to 12 plugs with sidebars.







LT470 8 pc Tool Set in Case

Heat-treated, chrome-plated tools featuring chrome vanadium steel shafts with magnetic tips and high visibility handles.

Includes curved hook, offset 45° hook, 90° hook, straight pick, 1/8" flat driver, #0 Phillips driver, SD-15 star driver, SD-20 star driver.



LT500 Rhodes Nut Tool

Aluminum tool replaces plastic nut driver that comes with the Rhodes locks. Durable and easy to handle. Ideal for high volume retrofit jobs. Saves valuable time.



LT605 The DiskBuster™

Clamps onto most brands of disk/circular type padlocks and automatically centers the shear line for quick drilling. Prevents the possibility of drilling your hand.



LT9505 Fire Cabinet Lock

Self contained trip lever cylinder lock assembly fits glass fire cabinet doors. Keyed alike to LL24.



LT1202 Lock & Safe Scope Provides a strong beam of light

for safe work or reading wafers. Made of impact-resistant plastic and includes three (3) magnification tips, carrying case, batteries and bulb.



LT1202B Bulb

Replacement bulb for LT1202

LT370 Master Pin Follower

A versatile tool to be used for removal of upper chamber master pins (up to .100) with a quick twist. May also be used for standard rekeying tasks.

Made from machined aluminum to exacting tolerances with an anodized finish.





LT371 4 Piece Follower Set

Includes LT371-395, LT371-495, LT371-500, LT371-555



LT371-395 .395 Diameter For removal of most small pin tumblers.

LT371-495 .495 Diameter Standard follower with two different end configurations.

LT371-500 .500 Diameter For standard rim cylinders. 2 different end configurations





Standard Impressioning Tool

Ideal for pin tumbler and wafer locks using a true center-line action. Easyto-grip handle fits hands comfortably, securely holds the head of the key.



LT800 **Door Latch Opening Shim Set**

Set of 5 door latch shims makes it easy to open the door. Strong and flexible material with rounded corners makes it easy to reach and manipulate the latch



LT1202 Headspecs

1.8x, 2.3x, 3.7x, and 4.8x magnification glasses with dual light sources and head harness with 2 lights. Ideal for detail work, close observations, precise inspections, and more!



(2) AAA batteries per light. (Batteries not included)

LT374 Pin Tweezers

Ideal for pinning locks. Designed with a special notch to hold the pin.



LT430 Service Call Dispatch Book

Makes it easy to track service calls for dispatch and billing.

The book features 200 individually numbered tickets with 3-copy NCR paper allowing one copy to dispatcher, one to service technician, and retain a permanent copy in the book for easy record keeping.





Tubular Impressioning Tool

Aluminum impressioning tool for 7-pin center tubular locks. Made from corrosion resistant aluminum alloy with an anodized finish.

Use with the Tubular Impressioning File (LT705F).





VIEW THE FULL PRODUCT LINE.



Visit PRO-LOK.com for more products!

PRO-LOK°

Full Line of:

- Auto Opening Kits
- Auto Opening Tools
- · Auto Opening Lights
- Blue Punch Key Machines
- Door Installation Tools
- · Key Decoders
- · Key Hooks
- · Locksmith Tools
- Lock Picks
- Safe Bits



Full Line of:

- Adaptor Plates
- Door Knobs
- Door Viewers
- Filler Plates
- Hole Covers
- Latch Protectors
- Patio Door Locks
- Strike Plates
- Window Locks
- Wrap Plates



Full Line of:

- Key Identification/Tags
- Coils
- · Pull-a-Parts
- C-Clips
- Key Reels/Badge Pulls
- · Belt Hooks
- Key Hiding
- Chains/Necklaces
- · Lanyards/Wrist Straps
- Split Rings















Key Identifiers (Standard Colors)

Color code keys for quick and easy ID. Soft rubber fits onto the head of existing keys. 6 Key Identifiers per card. Assorted colors.







K100

6/Card

K100-B 200 /Bulk

K100-D 200 /Drum

Key Identifiers (Solid Cover)

Color code keys for quick and easy ID. Soft rubber fits onto the head of existing keys. 6 Key Identifiers per card Assorted colors.





K102 6/Card

K102-B 200 /Bulk

K102-D 200 /Drum

Key Identifiers (Sports Caps)

Color code keys for quick and easy ID. Fits most standard size key heads. 6 Key Identifiers per card









K104 6/Card

K104-B 200 /Bulk

K104-D

200 /Drum

Soft Wrist Coil

The soft coil fits comfortably on the wrist. Coil is approximately 2-1/2" in diameter and stretches to a diameter of 15". Assorted colors.







K200 1/Card K200-B

12/Bulk K200-C

12 /Multi-Card

K200-D 50 /Drum

K202

1/Card

K202-B

12 /Bulk

Wrist Coil & Whistle

Have the added security of a whistle to use when attention is needed. Coil is 2-1/2" in diameter and stretches 15". Assorted colors.





Casino- Jogger Coil

Plastic Snap quickly and easily attaches to belt loop or purse strap. Coil is 5-1/2" and stretches to 48". Assortment of colors.





K808 6/Card

K208-B 200 /Bulk

K208-D 200 /Drum

Key Identifiers (Neon Colors)

Color code keys for quick and easy ID. Soft rubber fits onto the head of existing keys. 6 Key Identifiers per card. **Assorted colors.**







K101-D 200 /Drum

K101

6/Card

K101-B

200 /Bulk

Key Identifiers (Large Size)

Color code keys for quick and easy ID. Soft rubber fits onto the head of existing keys. 4 Key Identifiers per card Assorted colors.



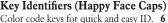




K103 4/Card

K103-B 200 /Bulk

K103-D 200 /Drum



Key Identifiers per card. Assorted colors.







K105 6/Card

K105-B 200 /Bulk

K105-D 200 /Drum

Trigger Snap Coil

The nickel plated Trigger Snap quickly and easily attaches to a belt loop or purse strap. Coil is approximately 5" and stretches to 42". Assorted colors.





K201 1/Card

K201-B 12 /Bulk

K201-C

12 /Multi-Card

Wrist Coil & Badge Holder

ID badge & keys are always together and easy to carry. Coil is 2-1/2" in diameter and stretches to diameter of 15". Assorted colors.







K203

1/Card









K200-D 50 /Drum



Pull-A-Part (Nickel Plated)

Quickly separate personal keys from office keys, allowing you to give the valet only the keys needed. Nickel Plated finish.



Quickly separate personal keys from office keys, allowing you to give the valet only the keys needed. Brushed silver finish.



K210

1/Card

K210-C

12 /Multi-Card

1/Card

K212-C 12 /Multi-Card



Quickly separate personal keys from office keys, allowing you to give the valet only the keys needed. Assorted of colors.



K211-C 12 /Multi-Card



Pull-A-Part Deluxe (Brushed Silver)





Small C-Clip (Screw Locked)

Keys will not accidently fall off this key ring which features a screw locking mechanism. Assorted colors.



K220-B 12 /Bulk K220-C 12 /Multi-Card





Small C-Clip (Spring Loaded)

Perfect to quickly hang or attach your keys to belt loops, purse strap or other convenient place. Assorted colors.



K222-B 12 /Bulk



X-Large C-Clip (Screw Locked) Keys will not accidently fall off this key ring which features a screw locking mechanism. Assorted colors.

Perfect to quickly hang or attach your keys to



(Spring Loaded)

K221 1/Card

K221-B 12/Bulk

K221-C 12 /Multi-Card

K223

1/Card

K223-B

12 /Bulk


Silver Key Reel

Keys are conveniently pulled 24" and quickly retracted back inside of the reel. Tempered clip easily slides onto a belt or pants.



K230 1/Card

K230-C 12/Bulk



Large C-Clip



K223.C 12 /Multi-Card

Nickel Plated finish

Black Key Reel

Kevs are conveniently pulled 24" and quickly retracted back inside of the reel. Tempered clip easily slides onto a belt or pants.



K235 1/Card

K235-C 12 /Bulk



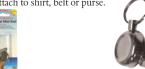


36 /Bulk K240-D 36 /Drum

Black powder coated finish.

ID Badge Mini Reel (Key Ring)

Split key ring holder is attached to a retractable 19" cord. Convenient clip on the back to attach to shirt, belt or purse.



K241 1/Card

K241-B 36 /Bulk

K241-D 36 /Drum



Your belt slides through the nickel plated carrier. The key ring is secure and cannot be lost from the carrier.



K250 1/Card K250-B

12 /Bulk K250-C 12 /Multi-Card











1/Card

K252

1/Card

K252-B

12/Bulk

K261

1/Card

K261-C

12 /Multi-Card

"S" Belt hook

This nickel plated key ring easily slides onto your belt or pants. Securely holding your keys in place until you need them.



K252-C 12 /Multi-Card





Large Snap Clip

Snap clip will quickly attach to many things. Key ring is secure to the solid ring and will not fall off. Full 360 degree rotating swivel.





Trigger Snap Clip

Snap clip will quickly attach to many things. Key ring is secure to the solid ring and will not fall off. Full 360 degree rotating swivel.



K263-C 12 /Multi-Card





Casino- Jogger Coil

Plastic Snap quickly and easily attaches to belt loop or purse strap. Coil is 5-1/2" and stretches to 48". Assorted of colors.





K266 1/Card K266-B

12 /Bulk

K266-D 12 /Multi-Card

Magnetic Key Case

Weather resistant key case is great to 'hide' an extra key. Works great for autos, boats, houses.





K270

1/Card

K270-B 12 /Bulk

K270-R 24 /Board

Clip-On Belt

This nickel plated carrier clips onto a belt, pants or strap. The key ring is secure and cannot be lost from the carrier.







K251 1/Card

K251-B 12 /Bulk

K251-C 12 /Multi-Card

Slip-On Belt Hook

The key ring is easily removed from the nickle plated clip without removing the strap from your belt.



K254 1/Card

K254-B 12 /Bulk K254-C

K262

1/Card

K264

1/Card

K264-C

K262-C

12 /Multi-Card

12 /Multi-Card



Small Snap Clip

Snap clip will quickly attach to many things. Key ring is secure to ring and will not fall off. Full 360 degree rotating swivel. Chrome Plated.





Double-Ended Snap

This snap clip will quickly attach to many things including a belt loop or purse strap. Chrome Plated.



Wrist Coil & Badge Holder ID badge & keys are always together and

easy to carry. Coil is 2-1/2" in diameter and stretches to diameter of 15". Assorted colors.



K267 1/Card

K265-B 100 /Bulk

K267-C 12 /Multi-Card

K267-D

100 /Drum

Jumbo Magnetic Key Case

Weather resistant key case is great to 'hide' an extra key. Simply, place the case against or on a flat metal object out of sight.





K271 1/Card

K271-B 12/Bulk

K271-R

12/Board



Kev & Cash Pouch

Place keys/cash inside weather resistant case and store out of sight with the adhesive velcro K272-B





Front Side

30" Beaded Chain

Place key or pendant on the chain and place over head.

K280 1/Card

K272


1/Card

12 /Bulk

K280-C 12 /Multi-Card







24" Dog Tag Neck Chain

Quality dog tag can be engraved with ID or a special message. Keys can also be attached. Assorted Colors.



K282-C 12/Multi-Card



Pocket Chain

Quickly attach to belt loop, purse strap or wallet and always have your keys secure and ready to use.



K291

1/Card

K291-C

12 /Multi-Card

K284-C 12 /Multi-Card





36" Neck Lanyard (Neon Colors)

Hang keys, whistle or name badge on the 1-1/4" split key ring w/ 360° swivel comfortably around the neck. Assorted Colors.





Whistle Lanyard

36" lanyard featuring a 1-1/4" split key ring with 360 degree swivel. Great for safety. personal use, or coaches. Assorted Colors.



K293-C

12 /Multi-Card



Rock-Key-Hider

1/Card Hide the Rock outside someplace out of sight and where it blends in unnoticeable to store an extra key.







K273

4" Dog Tag Key Chain

Quality dog tag can be engraved with ID or a special message. Keys can also be attached. Assorted Colors.



K281





Trigger Snap Chain

Ouickly attach to belt loop, purse strap or wallet and always have your keys secure and ready to use.



K283





36" Neck Lanyard (Standard Colors)

Hang keys, whistle or name badge on the 1-1/4" split key ring with 360 degree swivel Assorted Colors.

K290 1/Card

K290-C 12 /Multi-Card





36" Neck Lanyard (3/8" Wide)

Hang keys, whistle or name badge on the 1-1/4" split key ring w/ 360° swivel comfortably around the neck. Assorted Colors.

K292 1/Card

K292-C 12 /Multi-Card





ID Badge Mini Reel (Key Ring) Split key ring holder is attached to a retract-

able 19" cord. Convenient clip on the back to attach to shirt, belt or purse.

K296 1/Card

K296-C 12 /Multi-Card











Display Drums

30-06 Brass Bullet

Showcase your passion for sporting. This is the real deal empty shell.

K300 1/Card K300-B

50 /Bulk







357 Magnum Bullet

Showcase your passion for sporting. This is the real deal empty shell.

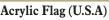




K302 1/Card

K302-B 50 /Bulk

K302-C 12 /Multi-Card



3/8" thick Acrylic tag.



K320 1/Card

K320-C 12 /Multi-Card

Lucky Rabbit Foot

This rabbit foot may bring a little extra luck when needed. Assorted Colors.



K330-B 50/Bulk

K330-C

K341

1/Card

K341-C





Metal Luggage Tag

Identity protection. Name shows through the window but address is not visible. Made of anodized aluminum. Assorted Colors





Elastic Wrist Band

Take to the gym, beach or pool. Makes hanging onto your keys easy.

K297 1/Card

K297-C 12 /Multi-Card





44 Magnum Bullet

Showcase your passion for sporting. This is the real deal empty shell.

K301 1/Card K301-B 50 /Bulk

K301-C

12 /Multi-Card

Acrylic Flag

1-1/2" Acrylic key tag.







U.S.A.

K310 1/Card K310-C

12 /Multi-Card

Mexico K311

1/Card K311-C

12 /Multi-Card

K321 1/Card K321-C 12 /Multi-Card

Acrylic Flag (Mexico) 3/8" thick Acrylic tag.

Jumbo Dice





1/Card Large colorful die makes keys easy to find and K331-B

50 /Bulk

K353

1/Card

K353-C

12 /Multi-Card

K331

K331-C 12 /Multi-Card

Squeeze Coin Case

hold. Small link chain attached with a split

ring to hold keys. Assorted Colors.

Soft heavy-duty material opens easily when squeezed and closes tight when released.

Assorted Colors.





60

PRO-LOK.com | Phone: 866.679.1366



Flashlight Bug

This small, but bright LED light gives extra light when needed. Assortment of Colors.



K360 1/Card

K360-B 50 /Bulk

K360-C 12 /Multi-Card



K362

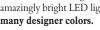
1/Card

K362-B

K362-C

12 /Multi-Card

50 /Bulk



Flashlight Designer

amazingly bright LED light. Available in



This slim, sleek designer design provides an

K361 1/Card

K361-B 50 /Bulk





Flashlight Chain

Flashlight key chain is simple and easy to use giving an instant bright light. Easy battery replacement. Assorted Colors.



Flashlight Chip

Casino Chip key chain has a flashlight built into the bottom of the chip.





K363 1/Card

K363-B 50 /Bulk





1/Card

K365-B

50 /Bulk

Flashlight C-Clip

Quickly hang or attach keys to belt loops or purse strap Extra BRIGHT light when needed. Assorted Colors.





K364 1/Card

K364-B 50 /Bulk

K364-C 12 /Multi-Card



Flashlight Pig

Push the button and the pig says OINK, OINK while a bright light shines through the pig's snout. Easy battery replacement.







Opener-Shark

Always have a bottle opener available! Made from quality aluminum and anodized for a durable finish. Assorted Colors.

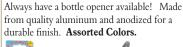




K370 1/Card

K370-B 50 /Bulk

K370-C 12/Multi-Card



Opener- Claw



K371 1/Card

K371-B 50 /Bulk

K371-C 12 /Multi-Card

Opener- Hidden

Baseball Key Ring

Bottle opener swings in and out of the clear transparent case. Assortment of Colors.



Love and support your favorite sport. Looks

K372

1/Card

K372-B 50 /Bulk

K372-C 12 /Multi-Card

Safety Whistle

The added comfort, confidence and safety is just a whistle away. Keep your keys and whistle together.



1/Card K380-C 12 /Multi-Card





1/Card K381-B 50 /Bulk

K381.C 12 /Multi-Card



Basketball Kev Ring

Love & support your favorite sport. Looks and feels like the real ball




K382 1/Card

K382-B 50 /Bulk











Golf Key Ring

Love and support your favorite sport. Looks and feels like the real ball.





K383 1/Card

K383-B

50 /Bulk K383-C



Football Key Ring

Love and support your favorite sport. Looks and feels like the real ball.





K384 1/Card

K384-B 50 /Bulk

K384-C 12 /Multi-Card

Soccer Key Ring

Love and support your favorite sport. Looks and feels like the real ball.



K385 1/Card

K385-B 50 /Bulk

K385-C 12 /Multi-Card

Tennis Kev Ring

Love and support your favorite sport. Looks and feels like the real ball.





K386 1/Card

K386-B 50 /Bulk

> K386-C 12 /Multi-Card

Floating Buoy

Keeps keys highly visible and easy to find. Keys will float!





K387 1/Card

K387-B

50 /Bulk

K387-C 12 /Multi-Card

Floating Squeeze

Keeps keys highly visible and easy to find. Keys will float!





K388 1/Card

K388-B 50 /Bulk

K388-C 12 /Multi-Card

K501

1/Card

K501-C

12 /Multi-Card

Flip-Flop

Always feel like you are at the beach with the beachy flip-flop key chain.



K500 1/Card

K500-B 50 /Bulk

K500-C 12 /Multi-Card

Jumbo Safety Pin

Easily identify keys with this 5-1/2" tall Safety Pin. Assortment of Colors.





Pill Box Keeper

Conveniently carry meds with your keys. 1-3/4" body unscrews from lid. Assorted Colors.



K503 1/Card

K503-B 50/Bulk

Stainless Ring

Heavy-duty flexible steel ring. Connector cap unscrews from one end of the cable so that keys can easily be added, 6-1/4" end to end.



Key Tag w/ Chain

card. Assorted Colors.



Quickly and easily identify keys. The ball

chain secures the ID card in place. 4 tags per

1/Card K504-C 12 /Multi-Card

K504





Spring Sleeve

The sleeve is spring loaded making it easy to add keys. Nickle Plated. 2" x 3/4".




K505

1/Card

K505-C 12 /Multi-Card





K800 4/Card

K800-B 100 /Bulk

K800-D 100 /Drum



Key Tag w/ Ring

Quickly and easily ID keys. Lift the cover & paper insert slides out making it easy to write. 4 tags per card. **Assorted colors.**





K810 4/Card

K810-B 100 /Bulk

K810-D 100 /Drum Quickly and easily ID keys. Pop the cover and paper insert slides out making it easy to write. 4 tags per card. Assorted Colors.

Key I.D. w/ Swivel



K820 4/Card

K820-B 100 /Bulk

K820-D 100 /Drum

Key I.D. w/ Ring (Standard Colors)

Quickly and easily ID keys. Pop the cover and paper insert slides out making it easy to write. 4 tags per card. Assorted Colors.





K830 4 /Card

K830-B

K830-D 100 /Drum

K861

100 /Bulk

1-1/4" Color Tag

15 /Card Easily ID keys. Easy to write on, while the erasable surface allows tag to be reused. 15 tags K861-B 50 /Bulk per card. Assorted Colors



PAPER KEY TAGS

Easily ID keys. Easy to write on, erasable surface.

| Item # | Description | Package |
|--------|-------------------|---------|
| K850 | 15/16" Paper Tag | 15/Card |
| K850-B | 15/16" Paper Tag | 50/Bulk |
| K851 | 1-1/4" Paper Tag | 15/Card |
| K851-B | 1-1/4" Paper Tag | 50/Bulk |
| K852 | 1-9/16" Paper Tag | 10/Card |
| K852-B | 1-9/16" Paper Tag | 50/Bulk |
| K853 | 2-1/4" Paper Tag | 10/Card |
| K853-B | 2-1/4" Paper Tag | 50/Bulk |

SPLIT KEY RINGS



| Item # | Description | Package |
|--------|---------------------|-----------------|
| K911 | 5/8" Split Rings | 100/Bulk |
| K912 | 3/4" Split Rings | 100/Bulk |
| K913 | 7/8" Split Rings | 100/Bulk |
| K914 | 1" Split Rings | 100/Bulk |
| K915 | 1-1/16" Split Rings | 100/Bulk (gold) |
| K916 | 1-1/8" Split Rings | 100/Bulk |
| K917 | 1-1/4" Split Rings | 100/Bulk |
| K918 | 1-3/8" Split Rings | 100/Bulk |
| K919 | 1-1/2" Split Rings | 100/Bulk |
| K920 | 2" Split Rings | 50/Bulk |
| K921 | 3" Split Rings | 25/Bulk |







1-1/4" Fiber Tag

Easily ID keys. Easy to write on, while giving it more durability. 15 tags per card.

K871 1/Card

K871-B 50 /Bulk





3/4" Give Away Rings





K900 1000 /Bulk

1" Give Away Rings





K900 1000 /Bulk

Our Family of Brands:

PRO-LOK®





Full Line of:

- Auto Opening Kits
- Auto Opening Tools
- Auto Opening Lights
- Blue Punch Key Machines
- Door Installation Tools
- I/C Core Tools
- Key Decoders
- Key Hooks
- Key Tags
- · Locksmith Tools
- · Lock Picks
- · Safe Bits

Full Line of:

- Adaptor Plates
- · Door Knobs
- Door Viewers
- Filler Plates
- Hole Covers
- Hasp Locks
- Latch Protectors
- · Patio Door Locks
- Strike Plates
- · Window Locks
- Wrap Plates
- Escutcheon Plates

Full Line of:

- Key Identification/Tags
- · Coils
- Pull-a-Parts
- · C-clips
- Key Reels/Badge Pulls
- Belt Hooks
- Snaps
- Key Hiding
- Chains/Necklaces
- · Lanyards/Wrist Straps
- Key Cases
- Split Rings

WORLD HEADQUARTERS

PRO-LOK®

655 North Hariton Street Orange, California 92868 United States of America

Phone: 866.679.1366 Fax: 714.633.0470

Email: HelpDesk@pro-lok.com